TurkSmartBrochurePrint.qxp_Layout 1 04/07/2022 10:33 Page 1


Quality to a 'T'

Turkington Smart Aluminium



Smart Lift & Slide Doors Smart Bi-Fold Doors Smart Aluminium Windows designed by you





Make the Smart Choice

Our Smart aluminium doors are a dynamic choice that maximise light and give stunning unimpeded views. They open your home to the outdoors, bringing a bright, open and spacious atmosphere.

Create a relaxed feeling of light and space, but also frame the beautiful views of your garden and beyond. Suitable for installation in any room, these elegant systems add a touch of finesse and provide a fantastic wall of moving glass. Choose from our fantastic Lift & Slide or Bi-Fold options.

Strong	Smart
Weather resistant	
Warm	
Secure locking	
Wide choice colours	
Choice of configurations and hardware	
U Value of 1.6 W/m 2 K (with a suitable sealed unit)	Smart
Structurally sound	Sman
Extremely low maintenance	
Tailored to your precise requirements.	
Elegant profile	
High-security glazing	
Thermally broken frame	
Never fade, deteriorate or rust	Smart
Marine grade as standard	Sinar
Can go wide and tall	
Delivers outstanding performance over a lifetime	
Aluminium is fully recyclable	

No requirement for re-painting or re-varnishing














Smart Aluminium Windows





Smart's unique Sensations Range of textured finishes

An exclusive range of metallic finishes that combine with a unique tactile finish to bring style and durability to any building project. Ideal for both modern architecture and restoration projects, 'Sensations' provide a unique finish to windows and doors.





Offering the opportunity to open up your living space and bring the outdoors inside, Smart Lift & Slide and Bi-Fold Doors provide a great many benefits to virtually any property. But which system will be the best for you?



Bi-Fold Doors

• Slim lines combine elegance with great performance together with smooth, easy and reliable operation.

Top & Bottom Roller Smart's sash rollers are designed and engineered to the highest standards to ensure quality and reliability. Our rollers are marked with the Smart 'Spark', so you can be sure they meet these exacting standards.

- · Multiple door leaves concertina to the side.
- · Can incorporate a 'traditional door' for flexible use.
- Completely uninterrupted views when open.
- Great solution for small spaces.




Sash & Jamb Hinge



'D' Handle Used to pull sashes from a folded open position to a closed position.



Flat Sash Handle Used to operate the locking shoot-bolts on the sashes.



A choice of rebated or low level thresholds is available. Where the situation allows, thresholds can also be recessed into the floor level.



Bottom Roller



Main Operating Handle We have a range of lever handle styles available, including high security PAS 24 options.



Opening Slide folding doors open to reveal a nearly 100% opening aperture, bringing 'the outside in' and creating amazing living spaces.

Turkington's new aluminium Smart Lift & Slide Doors

Our Smart Lift and Slide Doors provide the maximum light and afford the most unobstructed views of any system when closed and with our wide range of systems and options, you can select and tailor a door system to exactly meet your own specific requirements.

With a choice of frame sizes, sliding formats and two, three and four pane systems, together with a choice of high quality hardware and a wide range of colour options, the lines of these elegant doors make them the perfect solution for any home.

The Smart Lift & Slide is a dynamic residential sliding doors that maximise light and give stunning unimpeded views. They offer contemporary styling whilst delivering superior thermal performance in a robust system.

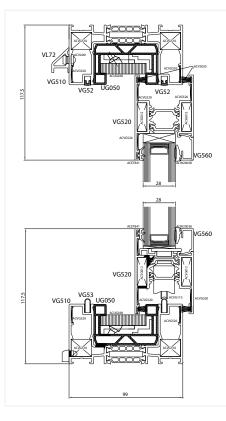
The profile has been designed to improve both strength and weather resistance. All main sections feature an extended polyamide thermal break that achieves a U Value of 1.6 W/m²K and are available in a broad range of both single and dual colours.

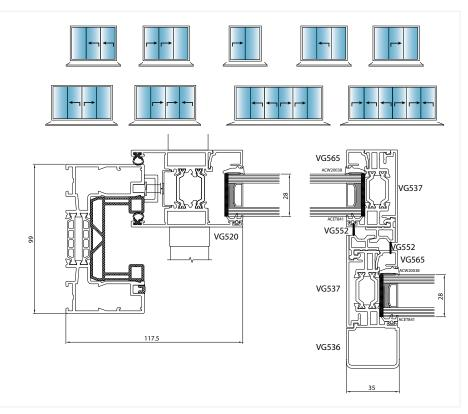
U Value 1.6 W/m²K Air Class 3, 600Pa Water Class 7a, 300Pa Wind Class AE, 2400Pa Frame Width 53mm Frame Depth 100mm Glass 38mm double or triple glazed sealed units Design Limitations Max Sash Weight: 250kg Max Sash Height: 2500mm Max Sash Width: Within above limitations Kitemarked system achieving KM 530838 PAS 24:2012



学校、教育部長

۲







Turkington's new aluminium Smart Bi-Fold Doors

Available in a range of opening configurations to suit any application, our **Smart Bi-Fold Doors** can be folded internally or externally and with the opening at the side (so the sashes all fold one way), at one end (to create a single entrance door) or in the middle (to give the option of a double door).

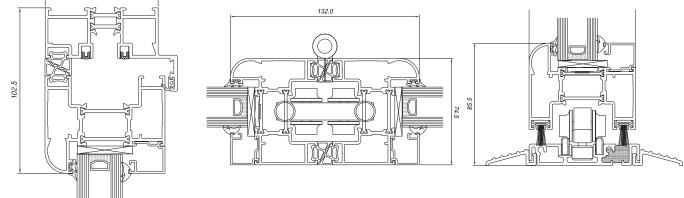
The Smart Bi-fold's flexibility makes it the ideal choice for projects where large, uninterrupted openings are required, providing maximum light and space to give unimpeded views. The highly-versatile, easy-to-operate system is the perfect option for even the largest project, capable of opening up an entire wall, yet presenting a contemporary, elegant glazed façade when closed.

Our profile features a thermal break to deliver enhanced thermal performance and energy efficiency and security is assured by multi-point lock mechanisms on the main opening sashes, and shoot-bolt locks on the 'floating' mullions.

The doors can have either a low threshold for unimpeded access, or a rebated threshold for improved weather resistance.

Our doors are available in a broad choice of colours including metallic, wood-structure, dual colour and Smart's unique Sensations range of textured finishes.





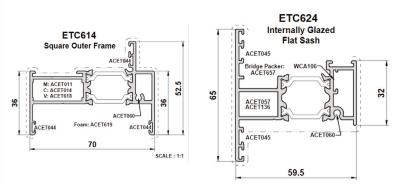


Turkington's new Smart Aluminium Windows

This versatile range of profiles can provide many solutions for residential and light commercial applications. It can create traditional casement windows inspired by the elegance and styling of timber products, or contemporary style windows designed for modern homes.

The Smart Aluminium Window incorporates polyamide thermal break technology which creates a barrier between the cold air outside and the warm air inside. This technology significantly reduces thermal transmittance and enhances the overall U Value of a product and is designed to meet the exacting requirements of Document L 2010.

Typical U Value 1.6 W/m²K (using 1.0 W/m²K centre pane) Air 600Pa Water 1200Pa Wind 2400Pa 36 Side Hung Max Width 1000mm Side Hung Max Height 1400mm Top Hung Max Width 1400mm Top Hung Max Height 1500mm Designed to comply with the revisions to the Building Regulations Document L 2010 British Standard Kitemark KM81580 British Standard Kitemark KM81543 PAS 24:2016 BS 4873:2016 BS 6375-1:2009 BS 7950:1997 Broad range of single or dual colours Marine quality polyester coated as standard **Glazing: Double or Triple** Frame depth 59mm or 70mm















 Freephone
 0800 028 1812

 Head Office & Portadown Showroom
 +44 (0)28 3839 3030

 Lisburn Showroom
 +44 (0)28 9266 8883

info@turkington-windows.com

www.turkington-windows.com





The enclosed photographs and diagrams are for illustrative purposes only. Product specifications are subject to change.

Visit us at our Portadown and Lisburn Showrooms





Portadown Showroom James Park, Mahon Road, Portadown, Co. Armagh, BT62 3EH Tel: **028 3839 3030**





Lisburn Showroom 17 Linenhall Street, Lisburn, Co. Down, BT28 1FJ Tel: **028 9266 8883**



۲



